Advanced Latency based Opportunistic Protocol to Handle Data Communication in WSNs

V. S. Rama Krishna¹, B. Navya², M. Gayathri Srinija³, S. Bindu Nithisha⁴, N. Babu Bhaskar⁵

¹Assistant Professor, Dept. of CSE, Sai Spurthi Institute of Technology, Khammam, Telangana, India ^{2,3,4,5}, B. Tech Student, Dept. of CSE, Sai Spurthi Institute of Technology, Khammam, Telangana, India

Submitted: 01-06-2022 Revised: 10-06-2022 Accepted: 15-06-2022

ABSTRACT: A great many committed sensors are conveyed in shrewd urban communities to upgrade nature of metropolitan living. Correspondence advancements are basic for associating these sensors and communicating occasions to sink. In control frameworks of versatile remote sensor networks (MWSNs), versatile hubs are continually moving to identify occasions, while static hubs establish the correspondence foundation for data transmission. Subsequently, how to speak with sink rapidly and viably is a significant research issue for control frameworks of MWSNs. In this paper, a correspondence conspire named first transfer hub determination based on quick reaction and multihop transfer transmission with variable obligation cycle (FRAVD) is proposed. The plan can successfully diminish the organization delay by consolidating first transfer hub choice with hub obligation cycles setting. In FRAVD plot, first, for the main transfer hub determination, we propose a system dependent on quick reaction, that is, select the principal hand-off hub from adjoining hubs in the correspondence range inside the briefest reaction time, and assurance that the leftover energy and the distance from sink of the hub are superior to the normal. Then, at that point, for multi-hop information transmission of static hubs, variable obligation cycle is presented curiosity, which uses the lingering energy to improve the obligation pattern of hubs in far-sink region, since hubs take on a rest wake offbeat mode, expanding the obligation cycle can fundamentally further develop network execution as far as postponements and transmission dependability. Our extensive presentation examination has exhibited that contrasted and the correspondence conspire with fixed obligation cycle, the FRAVD plot decreases the network delay by 24.17%, works on the likelihood of finding first hand-off hub by 17.68%,

while additionally guaranteeing the organization lifetime isn't not exactly the past investigates, and is a moderately productive low-inactivity correspondence conspire.

Index Terms: Communication delay, duty cycles, first relay node selection, lifetime, mobile wireless sensor networks (MWSNs).

I. INTRODUCTION

Involving correspondence and systems administration advancements for taking care of the issues hastened by urbanization and developing populace in brilliant city is a promising methodology. Somewhat recently, different new innovations advance, for example, Web of Things, machine-to-machine, wise vehicle frameworks, distributed computing, and publicly supporting become a common pattern and essentially affect both scholastic and social viewpoints. Because of inclinations, portable and universal frameworks have become more huge and complex than any time in recent memory. Versatile remote sensor organizations (MWSNs) control frameworks are arising as a promising stage which permits a wide scope of uses in both military and regular citizen areas. In the MWSNs, there are two kinds of hubs, one is versatile hubs, which are mobile, with less amounts. Portable hubs are liable for recognizing occasions or intriguing peculiarities, which are generally mounted on gadgets that can be moved and their power utilization are considered limitless. When a portable hub identifies an occasion, the apparent data is quickly shipped off the static hub in its correspondence reach, and afterward be moved to the sink through multihop transfers. The other is an enormous number of static hubs, these hubs are consistently or arbitrarily conveyed and they comprise the correspondence and transmission foundation. With



International Journal of Advances in Engineering and Management (IJAEM)

Volume 4, Issue 6 June 2022, pp: 886-892 www.ijaem.net ISSN: 2395-5252

the qualities of huge scale, minimal expense, unattended, and adaptable, MWSNs has remarkable benefits and application possibilities in many fields, for example, natural observing, fire disturbing, interruption identification, war zone gas insight and numerous different regions. Particularly when observing crises, it accomplishes multiangle, extensive information mix, and send data to sink without really wasting any time through effective transmission instrument to lessen financial misfortunes and losses.

Contrasted with past investigations, the commitments are as follows.

1) A hand-off determination procedure dependent on quick reaction to decrease the FFRND is proposed. In the past explores, the transmission of the control bundles rehashes the entire prelude time frame to guarantee that everything neighbors can effectively get the control bundle. In this paper, we abbreviate the first extended hand-off hub looking through cycle to the time edge. To start with, we set a modest limit for sending control parcels and getting recognize bundles, then, at that point, select the first hand-off hub from the hubs reacted in the edge as per their data (e.g., reaction time, remaining energy, and distance from the sink) gave in the recognize bundles. In this manner, the system can't just significantly diminish the FFRND, yet additionally permitting the chosen hand-off hub to have more leftover energy and a nearer transmission distance.

2) A methodology of expanding obligation cycle by using remaining energy to diminish the MHRD is presented. In MWSNs, all hubs are handed-off to sink by multi steering bounces. This "multi-to-one" information assortment design causes the hubs of the close sink region to bear a lot bigger measures of information than the far-sink locale, coming about in the early passing of hubs in the close sink area, and the network ahead of death. Concurring to past examinations, when the organization bites the dust, the lingering energy in far-sink region is up to 85%. On the off chance that these leftover energies are used to build the obligation cycle of hubs, the postponement can be viably decreased. In this manner, the second development of FRAVD plot is to make the best utilization of the lingering energy in far-sink area to build the obligation cycle, consequently adequately decreasing the MHRD, while further developing the organization energy usage. Then again, on the grounds that the obligation pattern of the area of interest hubs stays unaltered, then, at that point, the organization lifetime in FRAVD plot is equivalent to the past investigations.

3) We necessarily assessed the exhibition under the FRAVD plot, the outcomes show that FRAVD conspire further develops network execution by lessening the organization delay by 18.39%—31.11%, working on the likelihood of tracking down first transfer hub by 17.68%, and guarantee the organization lifetime isn't lower than the past investigates.

II. RELATED WORK

One of fundamental administrations given by MWSNs is the checking of crises. For such applications, it is significant to report occasion sooner rather than later, along these lines, the organization delay has turned into a significant issue that influences organization execution. As of late, the investigates on this angle has become progressively well known. Here, we present the most later and significant methodologies identified with this paper.

In MWSNs, information is moved to sink through various jumps, so most plans consider the insignificant distance from sink when settling on the hand-off hub choice, this permits information to limit the complete jumps and postponement. In light of this thought, Papadopoulos et al. proposed a plan called MobiDisc. In its default mode, the powerful hub chooses the next bounce dependent on the base jumps. By all accounts, this technique assists with diminishing inactivity, but since of the occasional work of the hubs, the main hand-off hub may in a resting state at the point when it is chosen, then, at that point, it creates a holding up setback, so the postponement isn't really diminished.

Tahir and Farrell trusted that the general exhibition is identified with hub thickness ρ , obligation cycle and hand-off bounces. Thus, energy utilization of the whole organization can be accomplished by lessening the hub thickness and irregular wake-up time, however it doesn't recognize hubs going from various distance. Raviraj et al. compensated for the weaknesses of, furthermore proposed a MAC convention adjusting dynamic obligation cycle, which change the obligation cycle by ascertaining the normal dozing dormancy, yet the plan doesn't understand that the change of the obligation cycle influences the energy utilization.

In, obligation pattern of least energy is naturally changed by boosting the organization traffic. The plan can fulfill the prerequisites of self-coordinating organization of low information rate, which is reasonable for outrageous and difficult to reach conditions. In, the hub occasionally rest wake cycles, in view of the lower bound requirement of the fitting prize given by the following bounce to



determine nearby sending issues, limiting one jump delay. Under GlobalSame, the hub transmission span, bit mistake rate and transmission rate designation image (BPS) are artificially enhanced dependent on the connection between the organization load and the energy utilization of the hubs at various areas.

Most investigates lessen delay network boundaries, Li et enhancing concentrated on the significant issues of how to the most extreme life information procurement tree with delay limitations in the lossy remote connection according to the point of view of network. In the review, the creators propose an eager estimate calculation by utilizing the normal transmission count (ETX) as the connection quality file and the defer metric. The calculation begins the iterative change of the tree progressive system from any negligible ETX tree to lessen the heap of the bottleneck hub by erasing and adding subtrees.

III DESIGN OF FRAVD III.

A. Research Motivation; Step by step instructions to speak with sink rapidly and productively is a significant issue for MWSNs applied to crisis observing. The correspondence between sensor hubs furthermore sink comprises of two substantial stages: 1) first hand-off hub finding and 2) multihop transfer transmission. For the first stage, the hub occasionally awakens, when the sending hub look through a transfer hub, it initially sends control bundles to hubs in its correspondence range by broadcast, to guarantee adjoining hubs get control bundle effectively, the transmission activity proceeds for quite a while, then, at that point, brings about an enormous network delay. Subsequently, under the reason of ensuring the nature of the main hand-off hub, how to diminish FFRND is the principal issue to be settled.

- 1) From the geological area point of view, the organization inertness of far-sink district (>= 80 m) is more than. Energy utilization with various obligation cycles. multiple times as contrasted and that of close sink locale (<80 m).
- 2) From the obligation cycle viewpoint the organization inertness diminishes with expansion of the obligation cycle. As indicated by obviously organization the delay predominantly upon the area and obligation pattern of the hubs. In MWSNs, the static hub liable for information transmission is fixed organization, so it is important to consider changing to the obligation cycles. Picking a bigger obligation cycle can improve the transmission proficiency, and yet burning-through more energy.

Connection between obligation cycle and energy utilization is represented. As should be visible the energy utilization is an around straight relationship with the obligation cycle. The bigger the obligation cycle, the more genuine the energy utilization. What's more the energy utilization at an obligation pattern of 0.8 is multiple times the obligation pattern of 0.3. Since the organization lifetime is controlled by the greatest energy utilization in the organization. Subsequently, how to build the obligation cycle to diminish the organization delay without influencing organization life is an issue that should be addressed first.

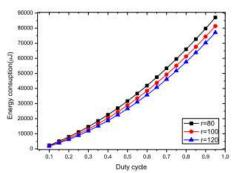


Fig. 1. Energy consumption with different duty cycles

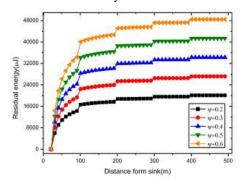


Fig. 2. Residual energy with different distances from sink.

- B. General Design of FRAVD: FRAVD plot further develops the transmission effectiveness by lessening the FFRND and MHRD delays according to the point of view of postpone age, its fundamental thought is as per the following.
- 1) First Relay Node Selection Based on Fast Response: The initial phase in transmission is to track down the primary hand-off hub Most investigates consider the closest hub from the sink, which permits the quantity of bounces limited to accomplish the reason of decreasing the postponement. However, they disregarded that hubs

$International\ Journal\ of\ Advances\ in\ Engineering\ and\ Management\ (IJAEM)$

Volume 4, Issue 6 June 2022, pp: 886-892 www.ijaem.net ISSN: 2395-5252

take nonconcurrent rest wake mode, it isn't ensured that the closest hub is working when it is chosen, so the aggregate delay isn't really diminished. In the FRAVD plot, we select a first transfer hub dependent on the quick reaction. Initial, a humble limit (the underlying worth is under 0.5*preamble period) is set to send control bundles furthermore get recognize bundles, and hubs that react to the sending hub inside the edge structure a set, then, at that point, select a hub as the main hand-off hub from the set with a short reaction time and is better than the normal of the energy and the separation from the sink. In light of the quick reaction, the FFRND can be decreased on the grounds that the hub can track down the principal transfer and forward information inside the time limit.

2) Multihop Transmission With Variable Duty Cycles: Many investigates are utilizing fixed obligation cycles, the functioning time of hubs in focal region and limit region is fixed, yet all at once in reality information measure of close sink region is a lot higher than far-sink region, so the energy opening developments. Furthermore, under the decent obligation cycle, the organization delay in the far-sink region is a lot more prominent than the close sink locale. For this peculiarity, the FRAVD conspire takes on various obligation cycles for hubs to decrease MHRD by expanding the utilization of lingering energy without influencing network lifetime. In the FRAVD plot, the obligation pattern of hubs in close sink region stays unaltered, while the obligation cycle continuously increments with the expansion of the separation from the sink.

C. FRAVD: First Relay Selection Based on Fast Response: In the period of observing first hand-off hub, the source will send control bundles in broadcast mode inside its correspondence range. As displayed assuming a hub is dozing, it can't get the control parcel, while in the functioning state, the potential recipient gets the control parcel, it affirms whether it can be utilized as the hand-off hub, and afterward answers to the source a recognize bundle. The recipient then, at that point, chooses the main hand-off hub from the hubs that replied inside the time edge as per the data gave in their recognize parcels.




Fig. 3. Process of first relay node finding and selection.

D. FRAVD: Multihop Transmission With Variable Duty Cycle: In multihop hand-off transmission stage, the obligation pattern of hub is variable, and it progressively increments with the separation from sink. Assuming the hub from sink I is Ni, the first fixed obligation pattern of Ni is i fixed, then, at that point, the variable obligation var can be determined by the accompanying three stages. In the first place, figure the devoured energy of Ni when the obligation cycle is i fixed. Then, at that point, as per the connection between the devoured energy of Ni and the most extreme energy devoured in the organization, the remaining energy of Ni is gotten. At last, new factor obligation cycle i var can be determined by using lingering energy.

IV. PERFORMANCE ANALYSIS OF FRAVD SCHEME

A. Likelihood of Finding First Relay Node

Under the CFDC plot, assume that Ni is the hub from sink I, its obligation cycle fixed, the quantity of hubs in its correspondence range is δ , then, at that point, for Ni the likelihood of observing the principal transfer hub in the correspondence cycleSince the obligation cycle is fixed, then, at that point, the obligation pattern of Ni in dozing is fixed, assuming the wake-up season of each hub is time-arbitrary and free, then, at that

International Journal of Advances in Engineering and Management (IJAEM)

Volume 4, Issue 6 June 2022, pp: 886-892 www.ijaem.net ISSN: 2395-5252

point, hubs are in with no reservations dozing state in the correspondence cycle is $(1-i\ fixed)\delta$, then, at that point, the likelihood of no less than one hub in the wake-up state in tcom is $1-(1-ifixed)\delta$.

Hypothesis 3: Under the FRAVD plot, assume that Ni is the hub from sink I, its new obligation cycle is var, and the number of hubs in its correspondence range is δ , then, at that point, for Ni the likelihood of tracking down the principal transfer hub in the correspondence cycle

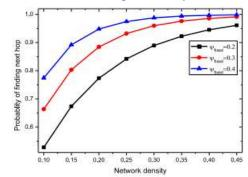


Fig. 4Probability of finding first relay node at

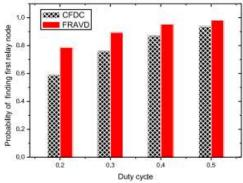


Fig. 5. Probability of finding first relay node at different duty different network density. cycles in CFDC and FRAVD.

B. Network Delay

According to [30], suppose that N_i is the node from sink i, its duty cycle is Ψ_{fixed}^i , the communication cycle is t_{com} , then the one hop delay of N_i under the CFDC scheme can be expressed as

$$D_{\text{fixed}}^{\text{one_hop},i} = \frac{\left(1 - \Psi_{\text{fixed}}^{i}\right)^{2} t_{\text{com}}}{2} + \zeta_{d} + \zeta_{al} + \zeta_{\text{pre}}. \quad (20)$$

The distance from \mathcal{N}_i to sink is i, the communication radius of \mathcal{N}_i is r, then the total number of hops from \mathcal{N}_i to sink is $\lceil i/r \rceil$, and the end-to-end delay of \mathcal{N}_i under the CFDC can be expressed as

$$\mathcal{D}_{\text{fixed}}^{e2e,i} = \left\lceil \frac{i}{r} \right\rceil \left\lceil \frac{\left(1 - \Psi_{\text{fixed}}^{i}\right)^{2} t_{\text{com}}}{2} + \varsigma_{d} + \varsigma_{al} + \varsigma_{\text{pre}} \right\rceil. \tag{21}$$

C. Energy Utilization

Theorem 11: Assuming that there are N nodes in the network and the initial energy of the ith node \mathcal{N}_l is E^l_{ini} , then the network energy utilization rate can be expressed as

$$E_{\text{uti}} = \frac{\sum_{i=1}^{N} \left(\omega_{t_{_one}}^{i} \tilde{\sigma}_{t}^{i} + \omega_{r_{_one}}^{i} \tilde{\sigma}_{r}^{i} + \int_{\text{LPL}}^{l} \right)}{\sum_{i=1}^{N} E_{\text{ini}}^{i}}.$$
 (26)

Proof: The energy utilization E_{uti} is the ratio of the energy consumed \oint_i by the network to the initial energy E_{ini}^i , that is, $(\sum_{i=1}^N \oint_i / \sum_{i=1}^N E_{\text{ini}}^i)$, where the energy consumed by the network can be calculated by $\omega_{t_{-}\text{one}}^i \partial_i^i + \omega_{t_{-}\text{one}}^i \partial_i^i + \oint_{\text{LPL}}^i$ by (5), and the initial energy of the node is given in Table I.

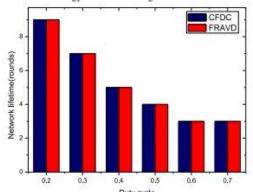


Fig. 6. Network lifetime under different duty cycles in CFDC and FRAVD.

D. Network Lifetime

Theorem 12: Assuming that there are N nodes in the network, then the network lifetime can be computed as follows:

$$\mathcal{L} = \frac{E_{\text{ini}}}{\text{Max}_{1 \le i \le N} \left(\omega_{t,\text{one}}^i \widetilde{\sigma}_r^i + \omega_{r,\text{one}}^i \widetilde{\sigma}_r^i + \oint_{\text{LPL}}^i \right)}.$$
 (27)

Proof: Network lifetime is the total transmission rounds of the network [36]. When the maximum consumption node in the network dies, the network is dead and the round of transmission ends [37]. Therefore, the network lifetime is the quotient of the initial energy of the network and the maximum energy consumption in one round transmission, which is $(E_{\text{ini}}/Max_1 \le i \le N) \oint_{\text{one}}^i C_i$, and the energy consumption of the maximum node in the network is $Max_1 \le i \le N (\omega_{L_{\text{one}}}^l \vec{O}_l^i + \omega_{L_{\text{one}}}^l \vec{O}_l^i + f_{\text{LPL}}^l$), so (27) is inferred. ■

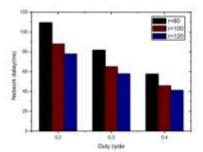


Fig.7 Network delay under different communication and network radius.



E. Effect of Other Parameters on the Performance

The impact of organization sweep and hub correspondence sweep on the general exhibition of the organization. Obviously the hub correspondence sweep is huge for likelihood of tracking down first hand-off hub, contrasted with the more modest correspondence sweep when thesweep is bigger, the hub can track down a bigger scope of adjoining hubs to have a higher tracking down likelihood the organization delay at various obligation cycles.

At the point when the sweep is enormous, it implies that the hub can travel farther away with the goal that the quantity of bounces can be diminished and the postponement can be diminished. the energy use of the organization at various correspondence sweep and obligation cycles. Because of the connection between the correspondence sweep and the quantity of organization bounces, the organization energy utilization is conversely corresponding to the correspondence sweep, the impact of hub sweep and organization range on network lifetime. It tends to be seen that the correspondence sweep of hubs affects the organization lifetime.

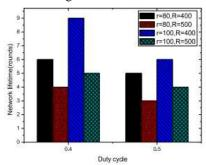


Fig. 8. Network lifetime under different communication and network radius.

V. CONCLUSION:

For MWSNs applied to crisis observing, how to speak with sink rapidly and productively has extraordinary importance. Then, at that point, a low-defer correspondence conspire—FRAVD is proposed in this paper to take care of this issue. This plan diminishes the FFRND dependent on the quick reaction, and imaginatively proposed a variable obligation cycle to additionally enhance the network delay. By using the leftover energy, diverse correspondence obligation cycles are utilized for hubs in various regions. Complete evaluation shows successfully lessens the organization delay, further develops energy productivity, and guarantees the organization lifetime isn't lower than the past investigations. In further, we consider the occasion identification exactness of versatile hubs, and join the occasion discovery of the portable hubs with the low defer transmission of static hubs, to understand a total correspondence plot in MWSNs.

REFERENCES:

- [1]. H. Grichi, O. Mosbahi, M. Khalgui, and Z. Li, "New power-oriented methodology for dynamic resizing and mobility of reconfigure wireless sensor networks," IEEE Trans. Syst., Man, Cybern., Syst., to be published, doi: 10.1109/TSMC.2016.2645401.
- [2]. T. Wang et al., "Following targets for mobile tracking in wireless sensor networks," ACM Trans. Sensor Netw., vol. 12, no. 4, p. 31, 2016.
- [3]. N. Xiong et al., "Comparative analysis of quality of service and memory usage for adaptive failure detectors in healthcare systems," IEEE J. Sel. Areas Commun., vol. 27, no. 4, pp. 495–509, May 2009.
- [4]. T. Wang et al., "Propagation modeling and defending of a mobile sensor worm in wireless sensor and actuator networks," Sensors, vol. 17, no. 1, p. 139, 2017. [16] D. Ye and M
- [5]. T. Wang et al., "Extracting target detection knowledge based on spatiotemporal information in wireless sensor networks," Int. J. Distrib. Sensor Netw., vol. 12, no. 2, 2016, Art. no. 5831471.
- [6]. F. Akhtar and M. H. Rehmani, "Energy replenishment using renewable and traditional energy resources for sustainable wireless sensor networks: A review," Renew. Sustain. Energy Rev., vol. 45, pp. 769–784, May 2015.
- [7]. P. Medagliani, J. Leguay, G. Ferrari, V. Gay, and M. Lopez-Ramos, "Energy-efficient mobile target detection in wireless sensor networks with random node deployment and partial coverage," Pervasive Mobile Comput., vol. 8, no. 3, pp. 429–447, 2012
- [8]. W. Pak, J.-G. Choi, and S. Bahk, "Duty cycle allocation to maximize network lifetime of wireless sensor networks with delay constraints," Wireless Commun. Mobile Comput., vol. 14, no. 6, pp. 613–628, 2014.
- [9]. P. Medagliani, J. Leguay, G. Ferrari, V. Gay, and M. Lopez-Ramos, "Energy-efficient mobile target detection in wireless sensor networks with random node



International Journal of Advances in Engineering and Management (IJAEM)

Volume 4, Issue 6 June 2022, pp: 886-892 www.ijaem.net ISSN: 2395-5252

- deployment and partial coverage," Pervasive Mobile Comput., vol. 8, no. 3, pp. 429–447, 2012.
- [10]. Y. Li, Y. Shen, and K. Chi, "A lifetime-preserving and delay-constrained data gathering tree for unreliable sensor networks," KSII Trans. Internet Inf. Syst. (TIIS), vol. 6, no. 12, pp. 3219–3236, 2012.